

NETBALL RING

MANUAL



Visit www.vulyplay.com/install for step by step video instructions, or scan this QR code



ADULT SUPERVISION IS REQUIRED AT **ALL TIMES** WHILST EQUIPMENT IS IN USE. **VULY CARES ABOUT SAFETY.**



WARNING:

To reduce the risk of injury while using the system, enforce the following:

Safe use information

- Minimum user age 6 years.
- Maximum number of users 1.
- Domestic and outdoor use only.
- Adult assembly required.
- Adult supervision required at all times.
- Inspect before and after each use.
- · Replace any worn, deteriorated, defective or missing parts immediately and only through Vuly.
- Risk of strangulation or death due to items restricting airways, becoming entangled or entrapped by the equipment.
- The system may become hot enough under direct sunlight and cause burning injuries.
- Ensure that the system is secured with anchors or bolts before use.
- Check all coverings and bolts for sharp edges and replaced when required.

Assembly information

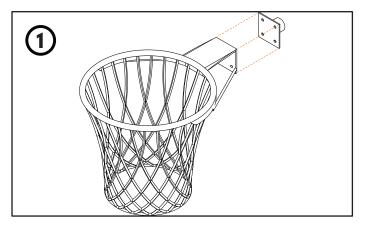
- Ensure that the system has been assembled by an adult, in accordance with the assembly instructions.
- Ensure that the maximum raised height of the system is not exceed 2.5m as measured from the ground.
- Ensure that the system is on a level surface at least 1.8m from any structure or obstruction such as a fence, garage, house, overhanging branches, laundry lines or electrical wires.
- Ensure that the system is installed over impact absorbing surfaces such as grass and is not be installed over concrete, asphalt or any hard surface. A fall onto a hard surface can result in serious injury or death to the equipment user.
- Ensure that the system has been checked over before use, and that all attachments are secure.
- Make sure that the areas around, underneath and above the system are clear.
- Installation errors can cause falls from equipment, serious head injury or death.
- Retain this instruction manual for further reference.

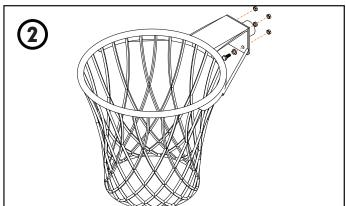
Usage and Behaviour

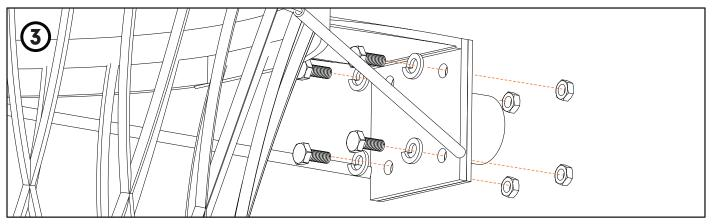
- Do not use in strong wind conditions or wet weather, and keep the system secure.
- Climb on and off the system with caution and only while the part is not moving. Never jump off.
- Exercise caution at heights.
- Demonstrate safe use for children before allowing them onto the system.
- Do not walk close to, in front of, behind, or between moving items.
- Do not twist chains or ropes or loop them over the top rails.
- Do not to attach items that are not specifically designed for use with the system, such as but not limited to jump ropes, clothesline, pet leashes, cables and chains.

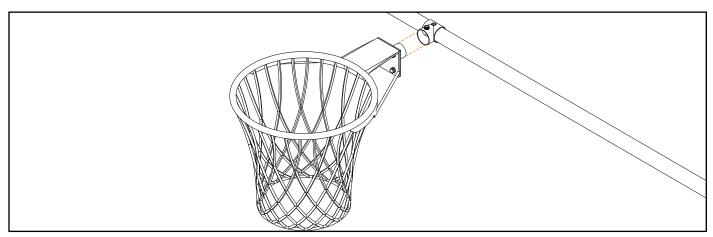
95 Ingleston Road, AUS: 1300 667 514 USA: 1-800-467-1421 Wakerley QLD 4154 Australia service@vulyplay.com www.vulyplay.com

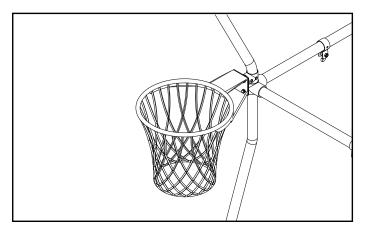
1-221691

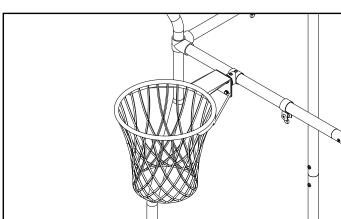












CONGRATULATIONS!

You have attached the Netball Ring to your Quest.



See VulyPlay.com/Terms for the most recent Vuly warranty policies, terms and conditions.